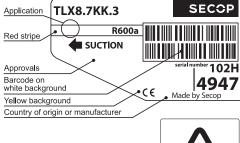


TLX8.7KK.3 High Energy-optimized Compressorr R600a 220-240V 50Hz

General								
Code number	102H4947							
Approvals	EN 60335-2-34 with Annex AA							
Compressors on pallet	125							

Application

Application		LE	3P
Frequency	Hz	50	60
Evaporating temperature	°C	-35 to -10	_
Voltage range	V	198 - 254	_
Max. condensing temperature continuous (short)	°C	60 (70)	-
Max. winding temperature continuous (short)	°C	105 (115)	_



SEC



Cooling requirements

Frequency	Hz		50					
Application		LBP	MBP	HBP	LBP	MBP	HBP	F
32°C		S	-	-	-	-	_	
38°C		S	-	-	-	-	_	
43°C		S	-	-	-	-	_	F S
Remarks on application:								-

- = Static cooling normally sufficient
- O = Oil cooling
- $F_1 = Fan \text{ cooling 1.5 m/s}$
 - (compressor compartment temperature equal to ambient temperature)
- F_2 = Fan cooling 3.0 m/s necessary
- SG = Suction gas cooling normally sufficent
- = not applicable in this area

Motor

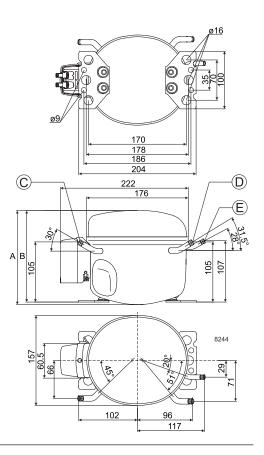
Motor type		RS	CR
LRA (rated after 4 sec. UL984), HST LST	А	-	3.6
Cut in Current, HST LST	А	-	8.4
Resistance, main start winding (25°C)	Ω	19.0	13.0

Design

Displacement	cm ³	8.67
Oil quantity (type)	cm ³	180 (mineral)
Maximum refrigerant charge	g	150
Free gas volume in compressor	cm ³	1790
Weight without electrical equipment	kg	8.3

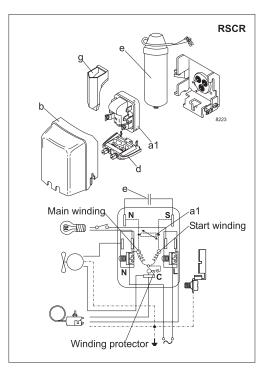
Dimensions

Height	mm	A 173
		B 169
		B1 –
		B2 –
Suction connector	location/I.D. mm angle	C 6.2 30°
	material comment	Cu-plated steel Al cap
Process connector	location/I.D. mm angle	D 6.2 31.5°
	material comment	Cu-plated steel Al cap
Discharge connector	location/I.D. mm angle	E 5.0 28°
	material comment	Cu-plated steel Al cap
Oil cooler connector	location/I.D. mm angle	F –
	material comment	_
Connector tolerance	I.D. mm	±0.09, on 5.0 +0.12/+0.20
Remarks:		



EN 12900 Househo	·)	220V, 50Hz, RC 4µF, ePTC consumption incl., static cooling															
Evap. temp in °C	-45	-40	-35	-30	-25	-23.3	-20	-15	-10	-6.7	-5	0	5	7.2	10	15	20
Capacity in W			64.8	87.9	115	125	146	184	227								
Power cons. in W			65.7	76.9	87.7	91.4	98.7	110	123								
Current cons. in A			0.33	0.37	0.42	0.44	0.47	0.53	0.59								
COP in W/W			0.99	1.14	1.31	1.37	1.48	1.66	1.84								
ASHRAE LBP 220V 50Hz RC 4uE ePTC consumption incl. static cooling																	

ASHKAL LDF				ZZUV, J	011Z, K	C 4μι,	EFICC	onsum		J., Stati		iy					
Evap. temp in °C	-45	-40	-35	-30	-25	-23.3	-20	-15	-10	-6.7	-5	0	5	7.2	10	15	20
Capacity in W			78.8	107	140	152	178	224	276								
Power cons. in W			65.7	76.9	87.7	91.4	98.7	110	123								
Current cons. in A			0.33	0.37	0.42	0.44	0.47	0.53	0.59								
COP in W/W			1.20	1.39	1.59	1.66	1.81	2.02	2.24								



Accessories for	TLX8.7KK.3	Figure	Code number	Test conditions	EN 12900/ CECOMAF	ASHRAE
PTC starting device	6.3 mm spade connectors		103N0016	Condensing temperature	55°C	55°C
	4.8 mm spade connectors	a1	103N0021	Ambient temperature	32°C	32°C
ePTC starting device	4.8 mm spade connectors		103N0050	Suction gas temperature	32°C	32°C
Cover		b	103N2010	Liquid temperature	no subcooling	32°C
Cord relief		d	103N1010			
Run capacitor 4 µF	6.3 mm spade connectors	_	117-7117	Mounting accessories		Code number
(compulsory)	4.8 mm spade connectors	е	117-7119	Bolt joint for one comp.	Ø: 16 mm	118-1917
Protection screen for P	ГС	g	103N0476	Bolt joint in quantities	Ø: 16 mm	118-1918
				Snap-on in quantities	Ø: 16 mm	118-1919

Nidec GA Compressors accepts no responsibility for possible errors in catalogs, brochures, and other printed material. Nidec GA Compressors reserves the right to alter its products without notice. This also applies to products already on order provided that such alterations can be made without subsequential changes being necessary to specifications already agreed. All trademarks in this material are the property of the respective companies. Secop and the Secop logotype are trademarks of Nidec Global Appliance Germany GmbH. All rights reserved. www.secop.com