



R600a

SECOP

102H

4636

R600a Sellow warning label

TLES6KTK Energy-optimized Tropical Compressor R600a 220-240V 50Hz

General

Code number	102H4636
Approvals	EN 60335-2-34 with Annex AA
Compressors on pallet	125

Application

Application	LBP			
Frequency	Hz	50	60	
Evaporating temperature	°C	-35 to -10	_	
Voltage range	V	187 - 254	_	
Max. condensing temperature continuous (short)	°C	60 (70)	_	
Max. winding temperature continuous (short)	°C	125 (135)	_	

S = Static cooling normally sufficient

= Oil cooling

Application

Red stripe

Approvals

Barcode on white background

Yellow background

Country of origin or manufacturer

TLES6KTK

F₁ = Fan cooling 1.5 m/s (compressor compartment temperature equal to ambient temperature)

F₂ = Fan cooling 3.0 m/s necessary

SG = Suction gas cooling normally sufficent

= not applicable in this area

Cooling requirements

Frequency	Hz		50			60	
Application		LBP	MBP	HBP	LBP	MBP	HBP
32°C		S	_	_	_	_	_
38°C		S	_	_	_	_	_
43°C		S	_	_	_	_	_
Remarks on application:							

Motor

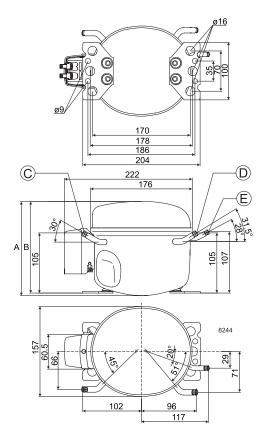
Motor type	RSIR/RSCR			
LRA (rated after 4 sec. UL984), HST LST	Α	_	4.0	
Cut in Current, HST LST	Α	_	8.5	
Resistance, main start winding (25°C)	Ω	18.9	15.3	

Design

Displacement	cm ³	5.70
Oil quantity (type)	cm ³	180 (mineral)
Maximum refrigerant charge	g	150
Free gas volume in compressor	cm ³	1790
Weight without electrical equipment	kg	7.5

Dimensions

Height	mm	A 173
		B 169
		B1 –
		B2 –
Suction connector	location/I.D. mm angle	C 6.2 30°
	material comment	Cu-plated steel Al cap
Process connector	location/I.D. mm angle	D 6.2 31.5°
	material comment	Cu-plated steel Al cap
Discharge connector	location/I.D. mm angle	E 5.0 28°
	material comment	Cu-plated steel Al cap
Oil cooler connector	location/I.D. mm angle	F –
	material comment	_
Connector tolerance	I.D. mm	±0.09, on 5.0 +0.12/+0.20
Remarks:		

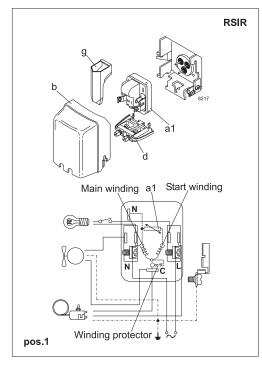


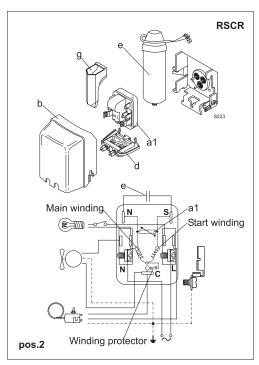
EN 12900 Household (CECOMAF) 220V, 50Hz, static cooling, PTC consumption incl.

Evap. temp in °C	-45	-40	-35	-30	-25	-23.3	-20	-15	-10	-6.7	-5	0	5	7.2	10	15	20
Capacity in W			31.0	47.5	66.0	72.8	87.1	112	140								
Power cons. in W			51.3	60.5	69.4	72.5	78.4	87.6	97.2								
Current cons. in A			0.45	0.48	0.51	0.52	0.54	0.57	0.61								
COP in W/W			0.60	0.78	0.95	1.00	1.11	1.27	1.44								

ASHRAE LBP	220V, 50Hz, static cooling, PTC consumption incl.

Evap. temp in °C	-45	-40	-35	-30	-25	-23.3	-20	-15	-10	-6.7	-5	0	5	7.2	10	15	20
Capacity in W			37.7	57.8	80.3	88.6	106	136	171								
Power cons. in W			51.3	60.5	69.4	72.5	78.4	87.6	97.2								
Current cons. in A			0.45	0.48	0.51	0.52	0.54	0.57	0.61								
COP in W/W			0.73	0.95	1.16	1.22	1.35	1.55	1.76								





Accessories for	TLES6KTK	Figure	Code number
PTC starting device	6.3 mm spade connectors	a1	103N0011
	4.8 mm spade connectors	(pos.1)	103N0018
PTC starting device	6.3 mm spade connectors	a1	103N0016
	4.8 mm spade connectors	(pos.2)	103N0021
Cover		b	103N2010
Cord relief		d	103N1010
Run capacitor 4 µF	6.3 mm spade connectors		117-7117
(optional)	4.8 mm spade connectors	е	117-7119
Protection screen for P	ГС	g	103N0476

Test conditions	EN 12900/ CECOMAF	ASHRAE
Condensing temperature	55°C	55°C
Ambient temperature	32°C	32°C
Suction gas temperature	32°C	32°C
Liquid temperature	no subcooling	32°C

Mounting accessories		Code number
Bolt joint for one comp.	Ø: 16 mm	118-1917
Bolt joint in quantities	Ø: 16 mm	118-1918
Snap-on in quantities	Ø: 16 mm	118-1919

Nidec GA Compressors accepts no responsibility for possible errors in catalogs, brochures, and other printed material. Nidec GA Compressors reserves the right to alter its products without notice. This also applies to products already on order provided that such alterations can be made without subsequential changes being necessary to specifications already agreed. All trademarks in this material are the property of the respective companies. Secop and the Secop logotype are trademarks of Nidec Global Appliance Germany GmbH. All rights reserved. www.secop.com