



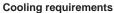
TFS4.5FT Tropical Compressor R134a 115-127V 60Hz

General

Code number	102G3433
Approvals	UL984
Compressors on pallet	125

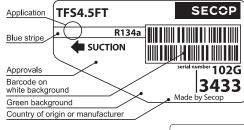
Application

Application	tion LBP					
Frequency	Hz	50	60			
Evaporating temperature	°F	_	-31 to 14			
Voltage range	V	_	95 - 135			
Max. condensing temperature continuous (short)	°F	_	140 (158)			
Max. winding temperature continuous (short)	°F	_	257 (257)			



Frequency	Hz		50			60	
Application		LBP	MBP	HBP	LBP	MBP	НВР
90°F		_	_	_	S	-	_
100°F		_	_	_	S	_	_
110°F		_	_	_	S	_	_
Domarka on application:							

Remarks on application:





= Static cooling normally sufficient

O = Oil cooling

1 = Fan cooling 1.5 m/s (compressor compartment temperature equal to ambient temperature)

F₂ = Fan cooling 3.0 m/s necessary

SG = Suction gas cooling normally sufficent

= not applicable in this area

Motor

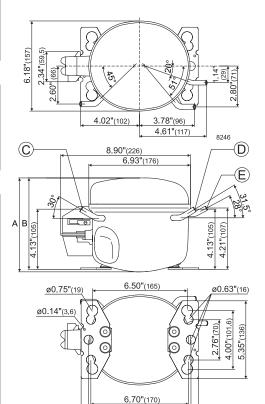
Motor type	RS	SIR	
LRA (rated after 4 sec. UL984), HST LST	Α	_	20.1
Cut in Current, HST LST	Α	_	20.1
Resistance, main start winding (77°F)	Ω	3.3	8.8

Design

Displacement	cu.in	0.29
Oil quantity (type)	fl.oz.	6.1 (polyolester)
Maximum refrigerant charge	OZ.	14.0
Free gas volume in compressor	fl.oz.	60.7
Weight without electrical equipment	lbs.	14.7

Dimensions

Dimensions		
Height	inch	A 6.81
		B 6.65
		B1 –
		B2 –
Suction connector	location, I.D. in. angle	C 0.252-0.259 30°
	material comment	Cu-plated steel Rubber plug
Process connector	location, I.D. in. angle	D 0.252-0.259 31.5°
	material comment	Cu-plated steel Rubber plug
Discharge connector	location, I.D. in. angle	E 0.202-0.205 28°
	material comment	Cu-plated steel Rubber plug
Oil cooler connector	location, I.D. in. angle	F –
	material comment	_
Remarks:		



7.01"(178) 8.03"(204)

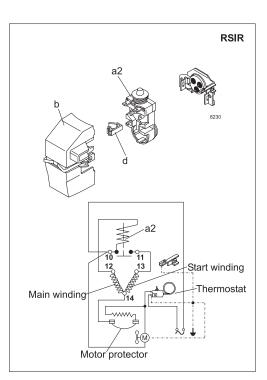
ASHRAE LBP

115V, 60Hz, static cooling

Evap. temp. in °F	-49	-40	-30	-20	-13	-10	0	10	14	20	30	40	41	45	50	59	68
Capacity in BTU/h			245	340	431	477	654	875	974								
Power cons. in W			90	108	121	127	148	172	182								
Current cons. in A			1.88	1.94	1.99	2.02	2.12	2.25	2.31								
EER in BTU/Wh			2.72	3.16	3.56	3.75	4.40	5.09	5.36								

EN 12900 Household (CECOMAF) 115V, 60Hz, static cooling

Evap. temp. in °F	-49	-40	-30	-20	-13	-10	0	10	14	20	30	40	41	45	50	59	68
Capacity in W			58	80	102	113	155	208	231								
Power cons. in W			90	108	121	127	148	172	182								
Current cons. in A			1.88	1.94	1.99	2.02	2.12	2.25	2.31								
COP in W/W			0.64	0.75	0.84	0.89	1.04	1.21	1.27								



Accessories for TFS4.5FT	Figure	Code number
Starting relay (Klixon incl.)		117U4113
Protector 3/4 in. Texas Instruments	a2	MRP39AIL-6
Cover	b	117U1021
Cord relief	d	117U0349

Test conditions	ASHRAE LBP	EN 12900/ CECOMAF
Condensing temp.	130°F	131°F
Ambient temp.	90°F	90°F
Suction gas temp.	90°F	90°F
Liquid temperature	90°F	131°F

Mounting accessories		Code number
Bolt joint for one comp.	Ø: 5/8 in.	118-1917
Bolt joint in quantities	Ø: 5/8 in.	118-1918
Snap-on in quantities	Ø: 5/8 in.	118-1919

Nidec GA Compressors accepts no responsibility for possible errors in catalogs, brochures, and other printed material. Nidec GA Compressors reserves the right to alter its products without notice. This also applies to products already on order provided that such alterations can be made without subsequential changes being necessary to specifications already agreed. All trademarks in this material are the property of the respective companies. Secop and the Secop logotype are trademarks of Nidec Global Appliance Germany GmbH. All rights reserved. www.secop.com