



NLE15MKK Energy-optimized MBP Compressor R600a 220-240V 50Hz

General

Code number	105H6533
Approvals	EN 60335-2-34
Compressors on pallet	80

Application

Application		MBP			
Frequency	Hz	50	60		
Evaporating temperature	°C	-25 to 7.2	_		
Voltage range	V	198 - 254	_		
Max. condensing temperature continuous (short)	°C	60 (70)	_		
Max. winding temperature continuous (short)	°C	125 (135)	_		

Approvals Barcode on white background Yellow background Country of origin or manufacturer R600a SUCTION Serial number 105H 6533 Made by Secop

NLE15MKK

Application

R600a

SECOP

Yellow warning label

Cooling requirements

Frequency	Hz		50			60	
Application		LBP	MBP	HBP	LBP	MBP	HBP
32°C		_	S	_	_	_	_
38°C		-	S	_	_	_	_
43°C		-	S	_	_	_	_
Remarks on application:							

S = Static cooling normally sufficient

= Oil cooling

F₁ = Fan cooling 1.5 m/s (compressor compartment temperature equal to ambient temperature)

F₂ = Fan cooling 3.0 m/s necessary

SG = Suction gas cooling normally sufficent

= not applicable in this area

Motor

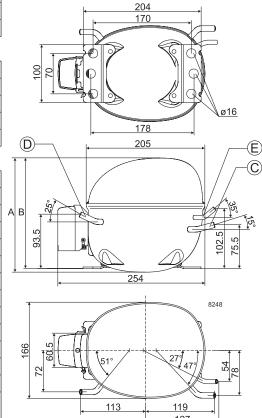
Motor type		RSIR/RSCR			
LRA (rated after 4 sec. UL984), HST LST	Α	_	8.4		
Cut in Current, HST LST	Α	-	13.1		
Resistance, main start winding (25°C)	Ω	9.0	12.0		

Design

Displacement	cm ³	14.65
Oil quantity (type)	cm ³	320 (mineral)
Maximum refrigerant charge	g	150
Free gas volume in compressor	cm ³	2360
Weight without electrical equipment	kg	10.8

Dimensions

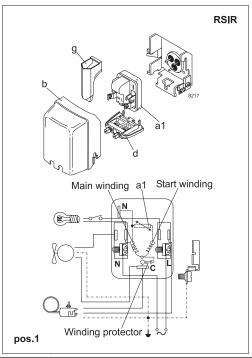
· · · · ·		T
Height	mm	A 203
		B 197
		B1 –
		B2 –
Suction connector	location/I.D. mm angle	C 6.2 15°
	material comment	Copper Rubber plug
Process connector	location/I.D. mm angle	D 6.2 25°
	material comment	Copper Rubber plug
Discharge connector	location/I.D. mm angle	E 5.0 35°
	material comment	Copper Rubber plug
Oil cooler connector	location/I.D. mm angle	F –
	material comment	_
Connector tolerance	I.D. mm	±0.09, on 5.0 +0.12/+0.20
Remarks:		

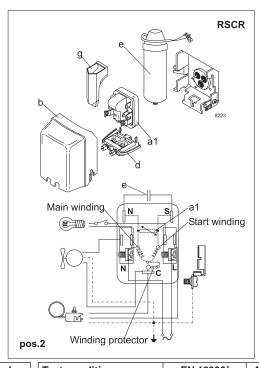


EN 12900 Household (CECOMAF) 220V, 50Hz, 2 W PTC consumption incl., static cooling

Evap. temp. in °C	-45	-40	-35	-30	-25	-23.3	-20	-15	-10	-6.7	-5	0	5	7.2	10	15	20
Capacity in W					172	189	225	288	365	423	456	563	687	748			
Power cons. in W					154	162	178	203	227	245	254	282	313	327			
Current cons. in A					1.24	1.26	1.31	1.39	1.48	1.54	1.58	1.69	1.81	1.87			
COP in W/W					1.12	1.17	1.26	1.42	1.60	1.73	1.80	2.00	2.20	2.29			

Evap. temp. in °C	-45	-40	-35	-30	-25	-23.3	-20	-15	-10	-6.7	-5	0	5	7.2	10	15	20
Capacity in W					210	230	274	352	446	517	557	688	840	915			
Power cons. in W					154	162	178	202	227	244	253	281	312	326			
Current cons. in A					1.24	1.26	1.31	1.39	1.48	1.54	1.58	1.69	1.81	1.87			
COP in W/W					1.37	1.42	1.54	1.74	1.97	2.12	2.20	2.45	2.70	2.80			





Accessories for	NLE15MKK	Figure	Code number
PTC starting device	6.3 mm spade connectors	a1	103N0011
	4.8 mm spade connectors	(pos.1)	103N0018
PTC starting device	6.3 mm spade connectors		103N0016
	4.8 mm spade connectors	a1 (pos.2)	103N0021
ePTC starting device	4.8 mm spade connectors	(003.2)	103N0050
Cover		b	103N2010
Run capacitor 4 µF	6.3 mm spade connectors		117-7117
(optional)	4.8 mm spade connectors	е	117-7119
Cord relief		d	103N1010
Protection screen for PT	С	g	103N0476

Test conditions	EN 12900/ CECOMAF	ASHRAE LBP
Condensing temperature	55°C	54.4°C
Ambient temperature	32°C	32°C
Suction gas temperature	32°C	32°C
Liquid temperature	no subcooling	32°C

Mounting accessories		Code number
Bolt joint for one comp.	Ø: 16 mm	118-1917
Bolt joint in quantities	Ø: 16 mm	118-1918
Snap-on in quantities	Ø: 16 mm	118-1919

Nidec GA Compressors accepts no responsibility for possible errors in catalogs, brochures, and other printed material. Nidec GA Compressors reserves the right to alter its products without notice. This also applies to products already on order provided that such alterations can be made without subsequential changes being necessary to specifications already agreed. All trademarks in this material are the property of the respective companies. Secop and the Secop logotype are trademarks of Nidec Global Appliance Germany GmbH. All rights reserved. www.secop.com