



# NL7.3FT Tropical Compressor R134a 220-240V 50Hz

## General

Code number	105G6731
Approvals	EN 60335-2-34
Compressors on pallet	80

## **Application**

Application	LE	BP	
Frequency	Hz	50	60
Evaporating temperature	°C	-35 to -10	_
Voltage range	V	187 - 254	_
Max. condensing temperature continuous (short)	°C	60 (70)	_
Max. winding temperature continuous (short)	°C	125 (135)	_

## **Cooling requirements**

Frequency	Hz	50					
Application		LBP	MBP	HBP	LBP	MBP	HBP
32°C		S	_	_	_	_	_
38°C		S	_	_	_	_	_
43°C		0	_	_	_	_	_

Remarks on application: In capillary tube systems where non-equalized pressures may occur at compressor start, or in areas with short power supply drop-outs, a starting capacitor can be used for ensuring a successful start (CSIR)

# Application NL7.3FT SECOP Blue stripe R134a SUCTION Approvals Barcode on white background Yellow background Country of origin or manufacturer

S = Static cooling normally sufficient

= Oil cooling

F<sub>1</sub> = Fan cooling 1.5 m/s (compressor compartment temperature equal to ambient temperature)

F<sub>2</sub> = Fan cooling 3.0 m/s necessary

SG = Suction gas cooling normally sufficent

= not applicable in this area

## Motor

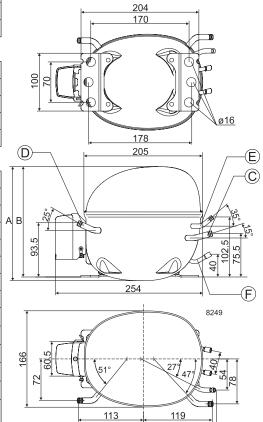
Motor type		RSIR	/CSIR
LRA (rated after 4 sec. UL984), HST   LST	А	8.4	6.7
Cut in Current, HST   LST	Α	8.4	11.3
Resistance, main   start winding (25°C)	Ω	11.2	16.2

## Design

Displacement	cm <sup>3</sup>	7.27
Oil quantity (type)	cm <sup>3</sup>	270
Maximum refrigerant charge	g	400
Free gas volume in compressor	cm <sup>3</sup>	2180
Weight without electrical equipment	kg	9.3

### **Dimensions**

21111011010110		
Height	mm	A 188
		B 182
		B1 –
		B2 –
Suction connector	location/I.D. mm   angle	C 6.2   15°
	material   comment	Cu-plated steel   Al cap
Process connector	location/I.D. mm   angle	D 6.2   25°
	material   comment	Cu-plated steel   Al cap
Discharge connector	location/I.D. mm   angle	E 5.0   35°
	material   comment	Cu-plated steel   Al cap
Oil cooler connector	location/I.D. mm   angle	F 5.0   35°
	material   comment	Copper   Rubber caps
Connector tolerance	I.D. mm	±0.09, on 5.0 +0.12/+0.20
Remarks:		



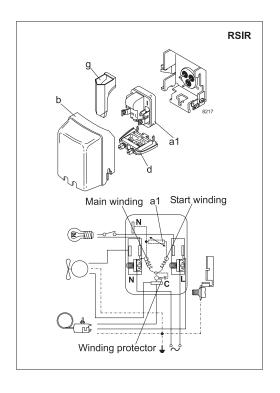
127

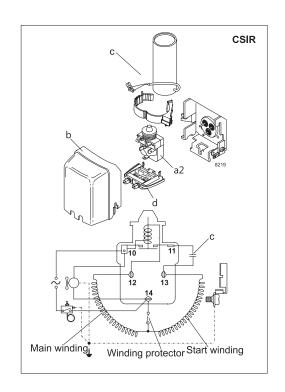
## **EN 12900 Household (CECOMAF)** 220V, 50Hz, 2 W PTC consumption incl., static cooling

Evap. temp in °C	-45	-40	-35	-30	-25	-23.3	-20	-15	-10	-6.7	-5	0	5	7.2	10	15	20
Capacity in W			71	100	136	150	181	235	299								
Power cons. in W			108	124	145	152	168	194	220								
Current cons. in A			0.86	0.88	0.94	0.96	1.01	1.11	1.21								
COP in W/W			0.66	0.81	0.94	0.99	1.07	1.21	1.36								

ASHRAE LBP	220V, 50Hz, 2 W	PTC consumption incl.	, static cooling
------------	-----------------	-----------------------	------------------

Evap. temp in °C	-45	-40	-35	-30	-25	-23.3	-20	-15	-10	-6.7	-5	0	5	7.2	10	15	20
Capacity in W			87	123	168	185	222	289	369								
Power cons. in W			108	124	145	152	168	194	220								
Current cons. in A			0.86	0.88	0.94	0.96	1.01	1.11	1.21								
COP in W/W			0.81	0.99	1.16	1.21	1.32	1.49	1.68								





Accessories for NL7.3FT		Figure	Code number
PTC starting device	6.3 mm spade connectors	a1	103N0011
	4.8 mm spade connectors	aı	103N0018
Starting relay	6.3 mm spade connectors	a2	117U6001
Start capacitor 80 µF	6.3 mm spade connectors	С	117U5015
Cover		b	103N2010
Cord relief		d	103N1010
Protection screen for PT	C	g	103N0476

Test conditions	EN 12900/ CECOMAF	ASHRAE
Condensing temperature	55°C	54.4°C
Ambient temperature	32°C	32°C
Suction gas temperature	32°C	32°C
Liquid temperature	no subcooling	32°C

Mounting accessories		Code number
Bolt joint for one comp.	Ø: 16 mm	118-1917
Bolt joint in quantities	Ø: 16 mm	118-1918
Snap-on in quantities	Ø: 16 mm	118-1919

Nidec GA Compressors accepts no responsibility for possible errors in catalogs, brochures, and other printed material. Nidec GA Compressors reserves the right to alter its products without notice. This also applies to products already on order provided that such alterations can be made without subsequential changes being necessary to specifications already agreed. All trademarks in this material are the property of the respective companies. Secop and the Secop logotype are trademarks of Nidec Global Appliance Germany GmbH. All rights reserved. www.secop.com