

NL6FT Tropical Compressor R134a 220-240V 50/60Hz

Application NL6	FT	SECOP
Blue stripe) R13 SUCTION	
Approvals	<	 serial number 105
Barcode on white background	\rightarrow	 6628
Yellow background	/	Made by Secop
Country of origin or n	nanufacturer	

SE(

General	
Code number	105G6628
Approvals	EN 60335-2-34, CCC
Compressors on pallet	80

Application

••			
Application		LE	3P
Frequency	Hz	50	60
Evaporating temperature	°C	-35 to -10	-35 to -10
Voltage range	V	187 - 254	198 - 254
Max. condensing temperature continuous (short)	°C	60 (70)	60 (70)
Max. winding temperature continuous (short)	°C	125 (135)	125 (135)

= Static cooling normally sufficient

- 0 = Oil cooling
- $F_1 = Fan \text{ cooling } 1.5 \text{ m/s}$
 - (compressor compartment temperature equal to ambient temperature)
- F₂ = Fan cooling 3.0 m/s necessary SG = Suction gas cooling normally sufficent
- = not applicable in this area

Cooling requirements

Frequency	Hz	50				S		
Application		LBP	MBP	HBP	LBP	MBP	HBP	0 F₁
32°C		S	-	-	S	-	-	
38°C		S	-	-	S	-	-	
43°C		S	-	-	S	-	-	F ₂
Remarks on application: In capillary tube systems	s where	non-e	equali	zed p	ressu	ires m	nav	30

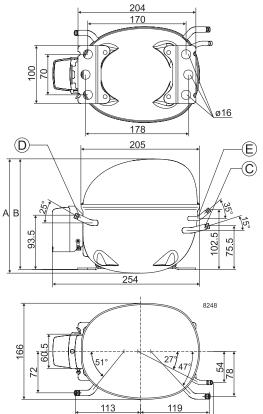
occur at compressor start, or in areas with short power supply drop-outs, a starting capacitor can be used for ensuring a successful start (CSIR).

Motor

Motor type	RSIR/CSIR					
LRA (rated after 4 sec. UL984), HST LST	А	7.4	5.9			
Cut in Current, HST LST	А	7.4	10.3			
Resistance, main start winding (25°C)	Ω	12.6	12.4			

Design

Displacement	cm ³	6.13
Oil quantity (type)	cm ³	320
Maximum refrigerant charge	g	400
Free gas volume in compressor	cm ³	2360
Weight without electrical equipment	kg	10.0



Dimensions

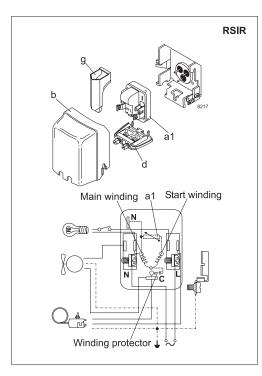
Height	mm	A 197
		B 191
		B1 –
		B2 –
Suction connector	location/I.D. mm angle	C 6.2 15°
	material comment	Cu-plated steel Al cap
Process connector	location/I.D. mm angle	D 6.2 25°
	material comment	Cu-plated steel Al cap
Discharge connector	location/I.D. mm angle	E 5.0 35°
	material comment	Cu-plated steel Al cap
Oil cooler connector	location/I.D. mm angle	F –
	material comment	_
Connector tolerance	I.D. mm	±0.09, on 5.0 +0.12/+0.20
Remarks:		

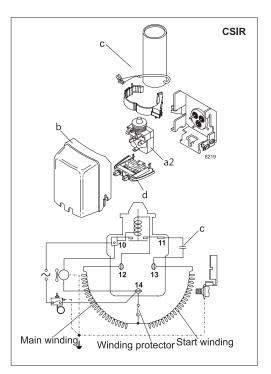
1/2

127

EN 12900 Househo)	220V, 5	i0Hz, st	atic coo	oling, P ⁻	TC cons	sumptio	n incl.									
Evap. temp in °C	-45	-40	-35	-30	-25	-23.3	-20	-15	-10	-6.7	-5	0	5	7.2	10	15	20
Capacity in W			60	84	115	127	152	198	253								
Power cons. in W			93	107	123	130	142	163	184								
Current cons. in A			0.77	0.80	0.84	0.85	0.89	0.96	1.04								
COP in W/W			0.65	0.79	0.93	0.98	1.07	1.22	1.37								
ASHRAE LBP 220V, 50Hz, static cooling, PTC consumption incl.																	

				, .			g , .										
Evap. temp in °C	-45	-40	-35	-30	-25	-23.3	-20	-15	-10	-6.7	-5	0	5	7.2	10	15	20
Capacity in W			74	104	141	156	188	244	311								
Power cons. in W			93	107	123	130	142	163	184								
Current cons. in A			0.77	0.80	0.84	0.85	0.89	0.96	1.04								
COP in W/W			0.80	0.97	1.15	1.21	1.32	1.50	1.69								





Accessories for	NL6FT	Figure	Code number	Test conditions	EN 12900/ CECOMAF	ASHRAE
PTC starting device	6.3 mm spade connectors		103N0011	Condensing temperature	55°C	55°C
	4.8 mm spade connectors	a1	103N0018	Ambient temperature	32°C	32°C
Starting relay	6.3 mm spade connectors	a2	117U6000	Suction gas temperature	32°C	32°C
Start capacitor 80 µF	6.3 mm spade connectors	С	117U5015	Liquid temperature	no subcooling	32°C
Cover		b	103N2010			
Cord relief		d	103N1010	Mounting accessories		Code number
Protection screen for P	ТС	g	103N0476	Bolt joint for one comp.	Ø: 16 mm	118-1917
				Bolt joint in quantities	Ø: 16 mm	118-1918

Nidec GA Compressors accepts no responsibility for possible errors in catalogs, brochures, and other printed material. Nidec GA Compressors reserves the right to alter its products without notice. This also applies to products already on order provided that such alterations can be made without subsequential changes being necessary to specifications already agreed. All trademarks in this material are the property of the respective companies. Secop and the Secop logotype are trademarks of Nidec Global Appliance Germany GmbH. All rights reserved. www.secop.com

Snap-on in quantities

118-1919

Ø: 16 mm