

# **HXK87AA** KAPPA LBP Compressor Superior Efficiency R600a 220-240V 50Hz

#### General

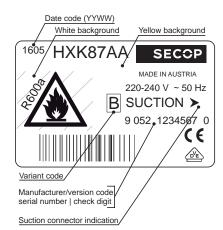
Code number	CDO00103
Approvals	EN 60335-2-34 w. Annex AA
Compressors on pallet	100

#### Application

Application		LE	BP
Frequency	Hz	50	60
Evaporating temperature	°C	-35 to -5	-
Voltage range	V	187 to 264	-
Max. condensing temperature continuous (short)	°C	60 (70)	-
Max. winding temperature continuous (short)	°C	130 (130)	-

#### Cooling requirements

oboling requirements								. 0
Frequency	Hz		50			F		
Application		LBP	MBP	HBP	LBP	MBP	HBP	
32°C		S	-	-	-	-	-	F
38°C		S	-	-	-	_	_	S
43°C		S	-	-	-	_	_	-
Remarks on application:								



SECOP

- = Static cooling normally sufficient
- 0 = Oil cooling

S

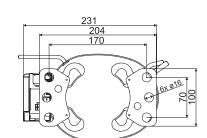
- $F_1 = Fan \text{ cooling } 1.5 \text{ m/s}$ 
  - (compressor compartment temperature equal to ambient temperature)
- F<sub>2</sub> = Fan cooling 3.0 m/s necessary
- SG = Suction gas cooling normally sufficent
- = not applicable in this area \_

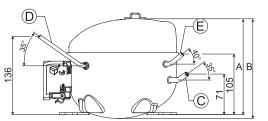
#### Motor

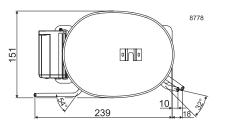
Motor type		RS	CR
LRA (rated after 4 sec. UL984), HST   LST	А	-	3.8
Cut in Current, HST   LST	A	-	11.6
Resistance, main   start winding (25°C)	Ω	22.8	15.60

### Design

Displacement	cm <sup>3</sup>	8.8
Oil quantity (type)	cm <sup>3</sup>	165 (mineral)
Maximum refrigerant charge	g	150
Free gas volume in compressor	cm <sup>3</sup>	1560
Weight without electrical equipment	kg	8.6





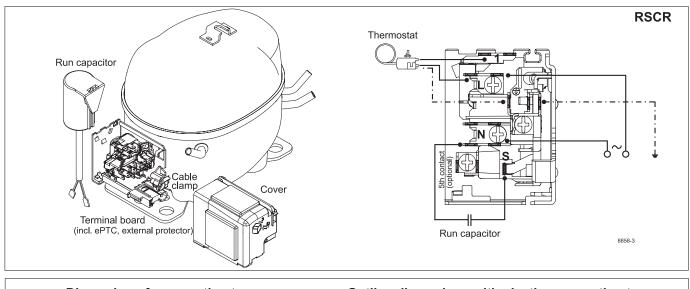


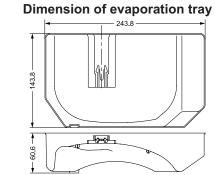
## Dimensions

Dimensions			
Height	mm	Α	167.0
		В	173.5
Suction connector	location/I.D. mm   angle	С	6.15   35°
	material   comment		Copper   Rubber plug
Process connector	location/O.D. mm   angle	D	6.00   35°
	material   comment		Copper   Rubber plug
Discharge connector	location/I.D. mm   angle	Е	5.15   40°
	material   comment		Copper   Rubber plug
Oil cooler connector	location/I.D. mm   angle	F	_
	material   comment		-
Connector tolerance	I.D. mm		±0.05
Remarks:			

EN 12900 Househo	ld			220V,	50Hz, F	RC 4µF,	ePTC	consum	ption ir	ncl., stat	ic cooli	ng (alte	rnative	use of	PTC +2	W)	
Evap. temp. in °C	-45	-40	-35	-30	-25	-23.3	-20	-15	-10	-6.7	-5	0	5	7.2	10	15	20
Capacity in W			64.9	87.1	115	126	149	189	235	268	286						
Power cons. in W			56.2	66.8	77.6	81.3	88.5	99.4	110	117	121						
Current cons. in A			0.28	0.32	0.35	0.36	0.39	0.43	0.48	0.51	0.53						
COP in W/W			1.15	1.30	1.48	1.55	1.69	1.90	2.13	2.29	2.37						

ASHRAE LBP				220V,	50Hz, F	RC 4µF,	ePTC	consum	ption in	ncl., stat	tic cooli	ng (alte	rnative	use of I	PTC +2	W)	
Evap. temp. in °C	-45	-40	-35	-30	-25	-23.3	-20	-15	-10	-6.7	-5	0	5	7.2	10	15	20
Capacity in W			79.2	106	140	154	182	230	286	326	348						
Power cons. in W			56.2	66.7	77.4	81.0	88.1	98.9	110	117	120						
Current cons. in A			0.28	0.32	0.35	0.36	0.39	0.43	0.47	0.51	0.53						
COP in W/W			1.41	1.59	1.82	1.90	2.06	2.33	2.61	2.80	2.90						

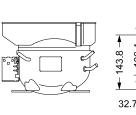


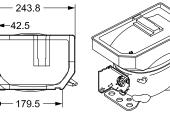


Outline dimensions with plastic evaporation tray

106.4

7





8856

Accessories for HXK87A	A	Code number	Test conditions	EN 12900 Household	ASHRAE LBP		
Run capacitor (compulsory) 4.8 mm of	or 6.3 mm spade connectors	4 µF	Condensing temperature	55°C	54.4°C		
Terminal board	4.8 mm spade connectors	ZX F5	Ambient temperature	32°C	32.2°C		
(incl. ePTC and external protector)		27 F3	Suction gas temperature	32°C	32.2°C		
Terminal board	6.3 mm spade connectors	DA F5	Liquid temperature	no subcooling	32.2°C		
(incl. PTC and external protector)	4.8 mm spade connectors	ZA F5					
Motor Protector	AE18 FU x	F5					
Cable clamp (screws not included)		113410_					
Cover		157595_					
Evaporation tray (optional)		113188_					
All-in-one equipment, e.g. 4ZN	All-in-one equipment, e.g. 4ZN				Code number		
Cover / cable clamp + screws / earthi	ng screw	16168000	on request, various options available				

Nidec GA Compressors accepts no responsibility for possible errors in catalogs, brochures, and other printed material. Nidec GA Compressors reserves the right to alter its products without notice. This also applies to products already on order provided that such alterations can be made without subsequential changes being necessary to specifications already agreed. All trademarks in this material are the property of the respective companies. Secop and the Secop logotype are trademarks of Nidec Global Appliance Germany GmbH. All rights reserved. www.secop.com